Benzenesulfenamides as Antihypertensive Agents. Substituted Piperidine and 1-Arylpiperazine Derivatives¹

Sol S. Klioze,* Richard C. Allen,

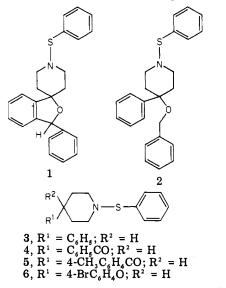
Chemical Research Department

Jeffrey C. Wilker, and David L. Woodward

Department of Pharmacology, Hoechst-Roussel Pharmaceuticals Inc., Somerville, New Jersey 08876. Received January 4, 1980

The synthesis and antihypertensive activity of several piperidinebenzenesulfenamides related to the previously reported potent hypotensive agent 1 and a series of 1-arylpiperazine-4-benzenesulfenamides 7 are described. A number of the latter compounds exhibit marked antihypertensive properties. The most interesting of these compounds, 7a and 7k, have been evaluated in several other animal models. In addition, benzenesulfinamides 9a and 9b and benzenesulfonamides 10a and 10b have been prepared for comparison purposes.

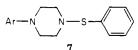
In a recent report from these laboratories,² the potent hypotensive and diuretic activities of benzenesulfenamide 1 were described. These activities, unexpected for a ring



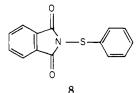
system which was otherwise noteworthy for its CNS antidepressant and depressant properties,³⁻⁵ led us to investigate whether or not the benzenesulfenamide linkage might impart antihypertensive and/or diuretic activity to simpler heterocyclic systems. In this regard, several piperidinebenzenesulfenamides, 2-6, were prepared for comparison with 1. It is interesting to note that 4-(benzyloxy)-4-phenylpiperidine-1-benzenesulfenamide (2) is an uncyclized analogue of 1.⁶ In addition, the arylpiperazine ring system seemed a particularly interesting choice for elaboration as a sulfenamide, since it is known that some simple arylalkylpiperazines, such as 1-methyl-4-phenyl-

- Presented in part at the ACS/CSJ Chemical Congress: see "Abstracts of Papers", ACS/CSJ Chemical Congress, Honolulu, HI, April 2-6, 1979, American Chemical Society, Washington, D.C., 1979, Abstr. MEDI 65.
- (2) S. S. Klioze and W. J. Novick, Jr., J. Med. Chem., 21, 400 (1978).
- (3) V. J. Bauer, B. J. Duffy, D. Hoffman, S. S. Klioze, R. W. Kosley, Jr., A. R. McFadden, L. L. Martin, H. H. Ong, and H. M. Geyer III, J. Med. Chem., 19, 1315 (1976).
- (4) S. S. Klioze, V. J. Bauer, and H. M. Geyer III, J. Med. Chem., 20, 610 (1977).
- (5) R. C. Allen, V. J. Bauer, R. W. Kosley, Jr., A. R. McFadden, G. M. Shutske, M. L. Cornfeldt, S. Fielding, H. M. Geyer III, and J. C. Wilker, J. Med. Chem., 21, 1149 (1978).
- (6) For the synthesis and pharmacological activity of the precursor, 4-(benzyloxy)-4-phenylpiperidine, see L. L. Martin, S. S. Klioze, M. Worm, C. A. Crichlow, H. M. Geyer III, and H. Kruse, J. Med. Chem., 22, 1347 (1979).

piperazine, possess antihypertensive activity.⁷ In this paper, the synthesis and hypotensive activity of several piperidinebenzenesulfenamides related to 1 and a series of 1-arylpiperazine-4-benzenesulfenamides, 7, are described.

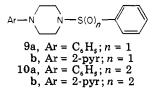


Chemistry. At first, attempts were made to prepare the desired benzenesulfenamides by reaction of the appropriately substituted secondary amine with benzenesulfenyl chloride in dichloromethane in the presence of triethylamine, the procedure used for the preparation of $1.^2$ Unfortunately, the yields obtained using this procedure were not good and the products were often quite impure.⁸ We, therefore, turned to the general synthesis of sulfenamides developed by Harpp and Back, which involves refluxing the solution of an amine in benzene with N-(phenylthio)phthalimide (8), followed by cooling, removal



of phthalimide and unreacted 8 by filtration, and evaporation of the solvent in vacuo.⁹ Thus, when the appropriate piperidines or 1-arylpiperazines were reacted with 8 as described above and the crude products recrystallized from ethanol, good to excellent yields of benzenesulfenamides were obtained.

Upon evaluation of the 1-arylpiperazine-4-benzenesulfenamides 7 for hypotensive activity, the 1-phenyl and 1-(2-pyridyl) derivatives, 7a and 7k, respectively, proved to be the most promising. It was, therefore, decided to prepare the corresponding sulfinamides (9a and 9b) and



sulfonamides (10a and 10b) for comparison with 7a and

- E. Schlittler, Ed., Academic Press, New York, 1967, p 353. (8) For example, the yield of 4, which was prepared in this man-
- ner, was only 13%. (9) D. N. Harpp and T. G. Back, Tetrahedron Lett., 4953 (1971).
- 0022-2623/80/1823-0677\$01.00/0 © 1980 American Chemical Society

⁽⁷⁾ L. H. Werner and W. E. Barrett, in "Antihypertensive Agents",

Table I^a

R^{1} $N - s$									
no.	\mathbf{R}^{1}	\mathbb{R}^2	mp, ^b °C	yield, ^c %	formula	anal. ^d	indirect hypotensive screen ^e		
2 3 4 5 6 1	C, H, C, H, C, H, CO 4-CH, C, H, CO 4-Br C, H, O	OCH ₂ C ₆ H, H H H H	62-65 47-50 74-76 59-62 57-59	57.5 [†] 81 13 70 64	C ₁₄ H ₂₅ NOS C ₁₇ H ₁₄ NS C ₁₈ H ₁₄ NOS C ₁₉ H ₂₁ NOS C ₁₇ H ₁₈ NOBrS	C, H, N, S C, H, N C, H, N, S C, H, N, S C, H, N, S	$\begin{array}{r} + 2 (50) \\ -9 (50)^{g} \\ -14 (25)^{g} \\ +7 (50) \\ -15 (50) \\ -66 (50), -44 (25) \end{array}$		

^a All structures exhibited IR and ⁱH NMR spectra consistent with the assigned structures. ^b Melting points are uncorrected. ^c Yield of analytically pure material recrystallized from ethanol; yields were not optimized. ^d Analytical results within ±0.4% of theoretical values. ^e Spontaneous hypertensive rat; change in systolic pressure, mmHg, on day 3, 2 h postdrug (dose mg/kg po). ^f Recrystallized from ethanol/petroleum ether. ^g Comparisons were made using the paired Student's t test method for evaluation of statistical significance. Generally, a drop in systolic pressure greater than 15 mmHg is considered significant. These values are, therefore, probably not statistically significant.

Table II^a

compd	Ar	mp, ^b °C	yield, ^c %	formula	anal. ^d	indirect hypotensive screen ^e
7a	C,H,	79.5-82	87	C ₁₆ H ₁₈ N ₂ S	C, H, N, S	90 (25), 16.5 (10)
7b	2-CH ₃ C ₆ H ₄	68-71	83	$C_{17}H_{20}N_{2}S$	C, H, N, S	8 ^g (50)
7c	3-CH ₃ C ₆ H	44-46	70	$C_{17}H_{20}N_{2}S$	C, H, N, S	16(10)
7d	2-CH ₃ OC ₆ H	80-83	84	$C_{17}H_{20}N_{2}OS$	C, H, N, S	71 (50), 27 (25)
7e	3-CH ₃ OC ₆ H	70-73	88	$C_{17}H_{20}N_{2}OS$	C, H, N, S	35 (50)
7f	4-CHJOC,H	96-98	88	$C_{17}H_{20}N_{2}OS$	C, H, N, S	$7^{\vec{g}}(25)$
7g	2-ClC ₆ H ₄ [*]	76-78	69	$C_{16}H_{17}N_2ClS$	C, H, N, S	28 (50)
7g 7h	3-ClC H	65-67	85	C ₁₆ H ₁₇ N ₂ ClS	C, H, N, S	ND ^{'n}
7i	$4-ClC_{6}H_{4}$	123 - 125	37 ^f	C ₁₆ H ₁₇ N ₂ ClS	C, H, N, S	44 (50), 23.5 (25)
7j	3-CF ₃ C ₆ H ₄	48-51	61.5	$C_{17}H_{17}N_{2}F_{3}S$	C, H, N, F	6 ^g (50)
7k	2-pyridyl	81-84	88	$C_{15}H_{17}N_{3}S$	C, H, N, S	40 (50), 65 (25)
71	CH ₂ C ₆ H,	86-89	88	$C_{17}H_{20}N_{2}S$	C, H, N, S	17 (50), 23 (25)
guanethidine				L: •• •		34 (10)

^{a-d} See corresponding footnotes in Table I. ^e Spontaneous hypertensive rat; drop of systolic pressure, mmHg, on day 3, 2 h postdrug (dose mg/kg po). ^f Yield of material recrystallized from ethanol, chromatographed on a silica gel dry column using CHCl₃ as eluent, and recrystallized again from ethanol. ^g See corresponding footnote in Table I. ^h Not determined; compound exhibited toxicity at 25 mg/kg po.

7k. These compounds were prepared by reacting the appropriate 1-arylpiperazine with benzenesulfinyl or benzenesulfonyl chloride in dichloromethane in the presence of triethylamine.

Pharmacology. Antihypertensive activity was evaluated using spontaneous hypertensive rats (SHR). The data summarized in Table I indicate that among the piperidinebenzenesulfenamides 2-6 only the 4-bromophenoxypiperidine derivative 6 possessed even marginal antihypertensive activity. It is very interesting that 2, which is an uncyclized version of 1, exhibits none of the potent hypotensive properties of 1.

A number of the 1-arylpiperazine-4-benzenesulfenamides 7 exhibited potent SHR activity. The data summarized in Table II indicate that both the unsubstituted derivative 7a as well as compounds containing electron-donating substituents (7d and 7e) and electron-withdrawing substituents (7g and 7i) elicited marked hypotensive responses. The 2-pyridyl derivative 7k also possessed excellent antihypertensive activity. While there is no easily discernible pattern for the effect of aromatic substitution on hypotensive response, it is interesting that three of the four meta-substituted compounds prepared (7c, 7h, and 7j) are poorly active in this assay. The introduction of a methylene between the phenyl ring and the piperazine nitrogen leads to a compound (7l) with considerably diminished antihypertensive activity. The extremely interesting hypotensive properties of a number of the 1-arylpiperazine-4-benzenesulfenamides 7, in particular 7a and 7k, stimulated us to prepare the corresponding benzenesulfinamides (9a and 9b) and benzenesulfonamides (10a and 10b) for comparison purposes. The data for these compounds, which are summarized in Table III, indicate that the sulfinamides 9a and 9b retain the potent antihypertensive effect of the corresponding sulfenamides 7a and 7k, respectively. However, while sulfonamide 10a still possesses some SHR activity, sulfonamide 10b is devoid of hypotensive properties.

Although several compounds prepared during this work (e.g., 2-4, 6, 7f, 7i, 9b, and 10b) possessed some diuretic activity¹⁰ at higher doses (50 or 25 mg/kg po), none exhibited a diuretic potency of the order of magnitude of 1.

In view of the extremely potent activity exhibited by 7a and 7k in the SHR, follow-up investigations in other models and species were performed. Both compounds produced a marked hypotensive response in the DOCA rat at 25 mg/kg po.¹¹ Compound 7k, but not 7a, showed activity in the acute anesthetized dog (5 mg/kg iv). The 2-pyridyl derivative 7k also possessed an antihypertensive

⁽¹⁰⁾ This assay was conducted and the data were analyzed as described in ref 2.

 ⁽¹¹⁾ H. Selye, C. E. Hall, and E. M. Rowley, Can. Med. Assoc. J., 49, 88 (1943).

	$Ar - N - S(O)_{n}$									
no.	Ar	n	mp, ^b °C	yield, ^c %	formula	anal. ^d	indirect hypotensive screen e			
9a 9b 10a 10b	C ₆ H ₅ 2-pyridyl C ₆ H ₅ 2-pyridyl	$1\\1\\2\\2$	101-104 83-86 138-141 154-157	74 62 90 89	$\begin{array}{c} C_{16}H_{18}N_2OS\\ C_{19}H_{17}N_3OS\\ C_{16}H_{18}N_2O_2S\\ C_{16}H_{18}N_2O_2S\\ C_{15}H_{17}N_3O_2S \end{array}$	C, H, N C, H, N C, H, N C, H, N	83 (50), 42 (25), 22 (10) 80 (50), 59 (25), 36 (10) 26 (50), 33 (25) 5 ^f (50)			

a-d See corresponding footnotes in Table I. e Spontaneous hypertensive rat; drop of systolic pressure, mmHg, on day 3, 2 h postdrug (dose mg/kg po). f See footnote g in Table I.

effect in the unanesthetized dog at 20 mg/kg po.

Experimental Section

The structures of all compounds are supported by their IR (Perkin-Elmer 457 or 727) and ¹H NMR (JEOL C6OHL; in CDCl₃ relative to an internal Me₄Si standard). Melting points were taken on a Thomas-Hoover capillary melting point apparatus and are uncorrected. Elemental analyses were performed by Micro-Tech Labs, Skokie, Ill. Results are within $\pm 0.4\%$ of theoretical values.

4-Benzoylpiperidine-1-benzenesulfenamide (4). To a mixture of 4.51 g (0.02 mol) of 4-benzoylpiperidine hydrochloride and 4.55 g (0.045 mol) of triethylamine in 100 mL of dichloromethane was added dropwise with stirring under nitrogen a solution of 3.18 g (0.022 mol) of benzenesulfenyl chloride in 40 mL of dichloromethane. The reaction mixture was stirred for 2.5 h at room temperature, diluted with 150 mL of dichloromethane, and washed with 150 mL of water and 150 mL of 1 N NaOH solution. The organic layer was dried over anhydrous Na₂SO₄ and evaporated in vacuo to a brown oil. This oil was chromatographed on 100 g of silica gel using 5% MeOH/CHCl₃ as eluent. Evaporation of the solvent in vacuo afforded 3.23 g of a yellow oil, which partially crystallized on standing. Trituration with 4:1 petroleum ether/ether and cooling gave 2.06 g (35%) of a slightly yellow crystalline solid. Recrystallization from ethanol afforded 0.79 g (13.2%) of 4 as fine white crystalline solid, mp 74-76 °C.

1-Phenylpiperazine-4-benzenesulfenamide (7a). A mixture of 12.98 g (0.08 mol) of N-phenylpiperazine and 20.42 g (0.08 mol) of N-(phenylthio)phthalimide (8) in 400 mL of benzene was heated at reflux under nitrogen for 17 h, cooled to room temperature, and filtered to remove precipitated solid. The solid was washed with a small quantity of benzene, and the combined filtrate and washing were evaporated in vacuo to a yellow solid. Recrystallization from ethanol afforded 18.74 g (87%) of 7a as fine colorless leaflets, mp 79.5-82 °C. The properties of compounds 2, 3, 5, 6, and 7b-l, prepared in an analogous manner, are included in Tables I and II.

1-Phenylpiperazine-4-benzenesulfinamide (9a). To a solution of 4.87 g (0.03 mol) of N-phenylpiperazine in 150 mL of dichloromethane containing 4.59 mL (0.033 mol) of triethylamine was added dropwise with stirring under nitrogen a solution of 4.82 g (0.03 mol) of benzenesulfinyl chloride in 50 mL of dichloromethane. The reaction mixture was stirred for 3 h at room temperature, diluted with 100 mL of dichloromethane, and washed with 150 mL of water and 100 mL of 5% aqueous K₂CO₃ solution. The organic layer was dried over anhydrous Na₂SO₄ and evaporated in vacuo to a nearly colorless crystalline solid. Recrystallization from ethanol afforded 6.37 g (74%) of 9a as a nearly colorless crystalline solid, mp 101-104 °C. The properties of compounds 9b, 10a, and 10b, prepared in an analogous manner, are included in Table III.

SHR Test for Antihypertensive Activity. The assay was conducted and the data were analyzed as described in ref 2.

Acknowledgment. The authors express their appreciation to Marc N. Agnew, David R. Claire, Jr., Eugene C. Dombrowski, and Yorum R. Shatz for spectral data and to the staffs of Mr. Wilker and Dr. Woodward for performing pharmacological assays. We also gratefully acknowledge June D. Baird for library research and Rose Marie Boysen for assistance in preparation of the manuscript.

Synthesis and Analgesic Properties of Some Conformationally Restricted **Analogues of Profadol**

Peter A. Crooks* and Richard Szyndler

Department of Pharmacy, University of Manchester, Manchester M13 9PL, United Kingdom. Received October 15, 1979

N-Methylspiro[5-hydroxytetralin-1,3'-pyrrolidine] (2j) and N-methylspiro[7-hydroxytetralin-1,3'-pyrrolidine] (2n), conformationally restricted analogues of profadol, were synthesized via initial reaction of the appropriately substituted 1-tetralone with ethyl cyanoacetate to give the ethyl 1-tetralylidenecyanoacetate derivative (3), which was then reacted with KCN to give the corresponding 1-cyano-1-(cyanomethyl)tetralin (4). Treatment of 4 with either HBr in dry ether-dichloromethane or acetic acid-sulfuric acid afforded the spiro[tetralin-1,3'-pyrrolidine-2',5'-dione] derivative (5), which was then reduced with $LiAlH_4$ -THF and N-methylated with HCHO-HCO₂H to give the appropriately substituted spiro[tetralin-1,3'-pyrrolidine] (2). Both 2j and 2n and the isomeric 6-hydroxy derivative 21 all showed no significant analgesic activity in hot-plate and writhing tests. However, spiro[tetralin-1,3'-pyrrolidine] (2a) and its N-methyl derivative (2b) both possessed codeine-level analgesic activity.

The 3-alkyl-3-arylpyrrolidine derivative profadol (1) is the most potent analgesic in its structural class^{1,2} and its enantiomers have been studied extensively both in animals

(2)Winder, and M. Welford, J. Med. Chem., 8, 316 (1965). and in man.³⁻⁷ Numerous structure-activity studies of profadol derivatives have concentrated mainly on varying

(5) H. O. J. Collier, L. C. Dineen, C. A. Johnson, and C. Schneider, Br. J. Pharmacol. Chemother., 32, 295 (1968).

⁽¹⁾ J. F. Cavalla, R. Jones, M. Welford, J. Wax, and C. V. Winder, J. Med. Chem., 7, 412 (1964). J. F. Cavalla, D. C. Bishop, R. A. Selway, N. E. Webb, C. V.

⁽³⁾ C. V. Winder, M. Welford, J. Wax, and D. H. Kaump, J. Pharmacol. Exp. Ther., 154, 161 (1966).

⁽⁴⁾ C. Schneider, Nature (London), 220, 586 (1968).